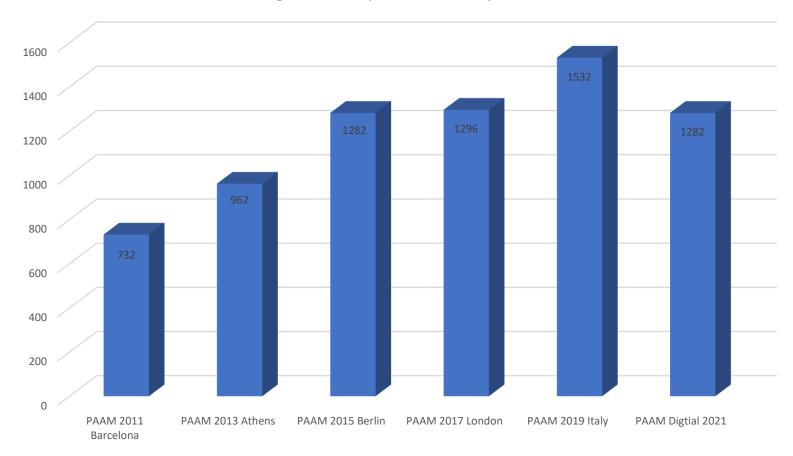
# PAAM Digital 2021 Industry Debrief





#### **Delegate comparison previous PAAM meetings – PAAM Digital 2021**



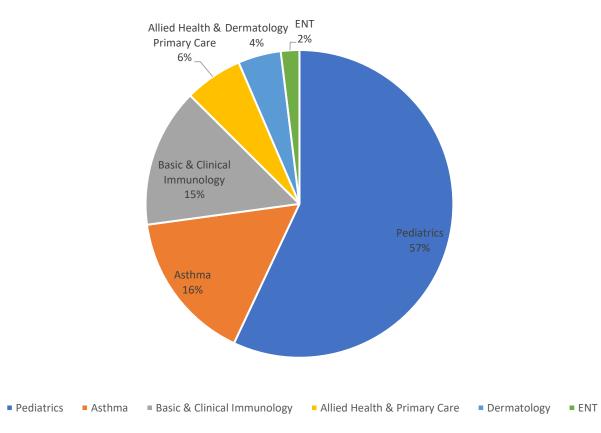






## **Delegate Sections**

<b>EAACI Sections</b>	Total
Pediatrics	644
Asthma	179
Basic & Clinical Immunology	165
Allied Health & Primary Care	69
Dermatology	51
ENT	22





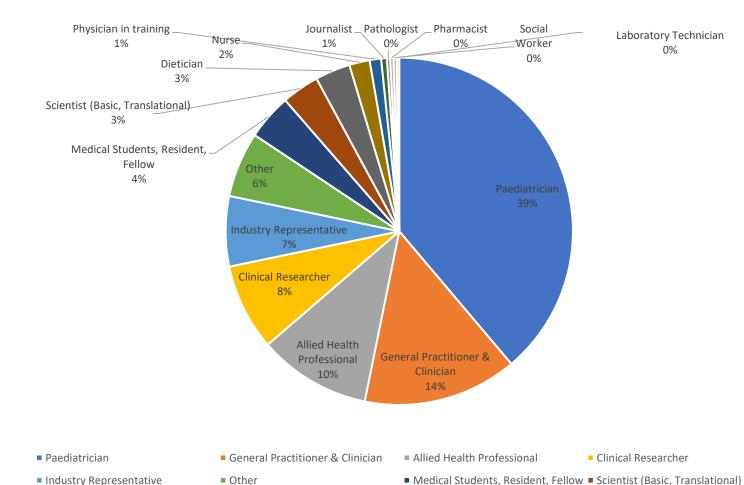


#### **Delegate Profession**

Profession	Total
Paediatrician	511
General Practitioner & Clinician	189
Allied Health Professional	138
Clinical Researcher	106
Industry Representative	86
Other	80
Medical Students, Resident, Fellow	56
Scientist (Basic, Translational)	46
Dietician	43
Nurse	25
Physician in training	14
Journalist	7
Pathologist	4
Pharmacist	4
Social Worker	4
Laboratory Technician	3

■ Dietician

Pathologist



Nurse

Pharmacist





Journalist

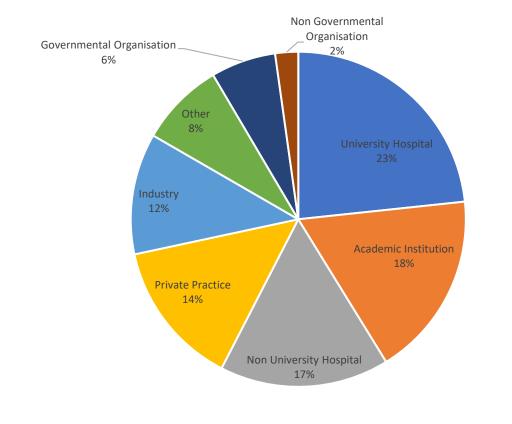
Laboratory Technician

Physician in training

Social Worker

### **Delegate Workplace**

Organization type	Total
University Hospital	305
Academic Institution	234
Non University Hospital	214
Private Practice	184
Industry	153
Other	107
Governmental Organisation	82
Non Governmental Organisation	29





Academic Institution

■ Non University Hospital

Private Practice

Industry

Other

Governmental Organisation

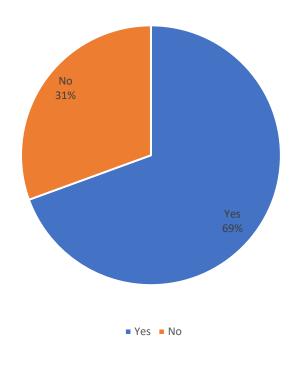
■ Non Governmental Organisation





# **License to prescribe medicine**

Licence to Prescribe Medicine	Total
Yes	911
No	401

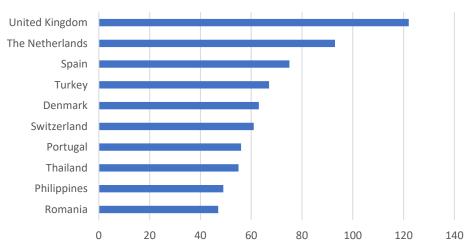






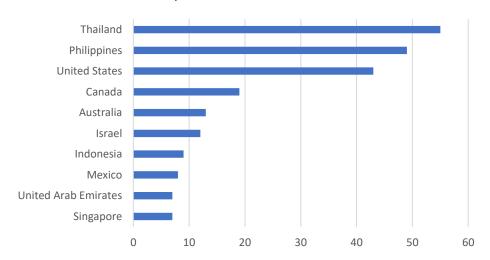
#### **Top 10 Countries - Registrations**





Country	Total
United Kingdom	122
The Netherlands	93
Spain	75
Turkey	67
Denmark	63
Switzerland	61
Portugal	56
Thailand	55
Philippines	49
Romania	47

#### Top 10 non-EU countries



Country	Total
Thailand	55
Philippines	49
United States	43
Canada	19
Australia	13
Israel	12
Indonesia	9
Mexico	8
Singapore	7
United Arab Emirates	7





#### **Industry Participation / Delegate Interaction**

Industry Symposia 6 Virtual Exhibition booths



unique
delegates
visited the
virtual
exhibition



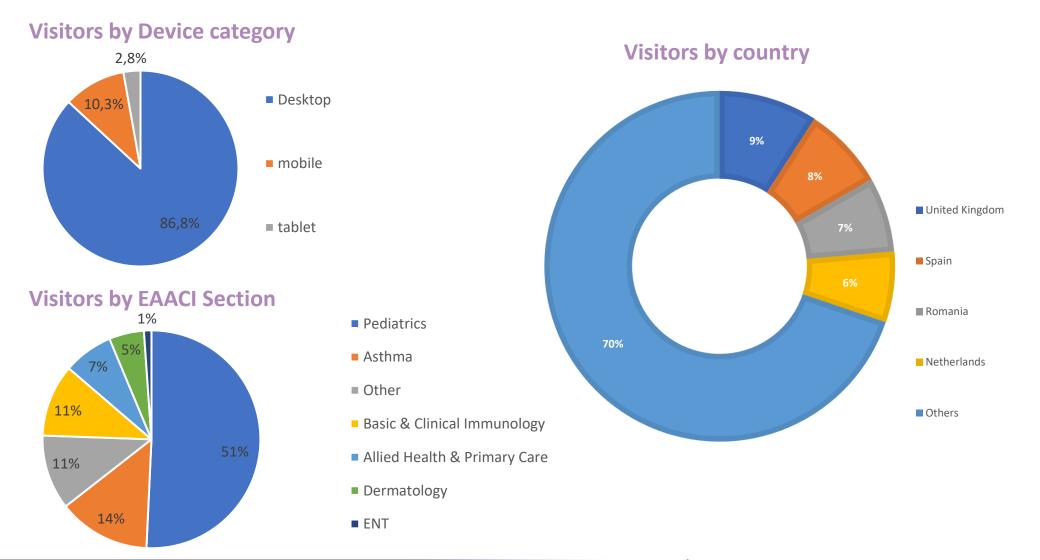


Unique delegates viewed all industry symposia





#### **Exhibition visitors (all booths)**








#### **Industry Symposia visitors**

#### **Top 5 Industry session topics – views during the event November 12 - 13**







#### **Social Media at PAAM Digital 2021**

11,001 reach 130 likes on posts 1.18% conversion reach/clicks

5 posts 3202 reach 53 likes on posts 1.63% conversion reach/clicks

20 posts 108 retweets 366 engagements 252 likes

During the event the community is highly active and generates most of the content. This is the activity for #PAAM2021

#### Top 10 Influential

@ProfGRoberts 100

@broughallergy 95

@VenterCarina 95

@EAACI\_HQ 93

@LondonAllergy 92

@FlorinDanPopesc 90

@marta\_allergy 85

@alex\_fsantos 82

@efknol 81

@pascomber 81

#### #paam2021

The Numbers

8.078M Impressions

2,563 Tweets

329 Participants

7 Avg Tweets/Hour

8 Avg Tweets/Participant

**y** Tweet

Twitter data from the <u>#paam2021</u> hashtag from Tue, November 2nd 2021, 125AM to Tue, November 16th 2021, 10:25PM



symplur





# **EAACI Sponsor tools**

#### EAACI PAAM Digital 2021 Metrics / EAACI Data Analysis platform

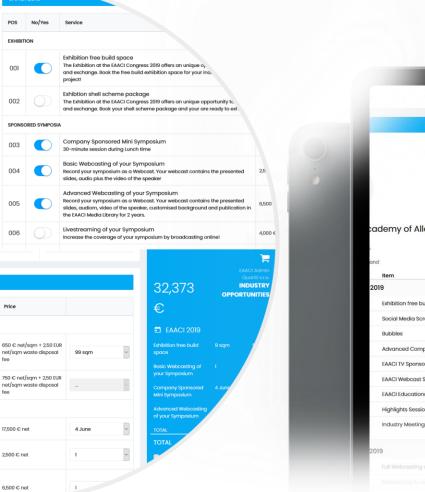


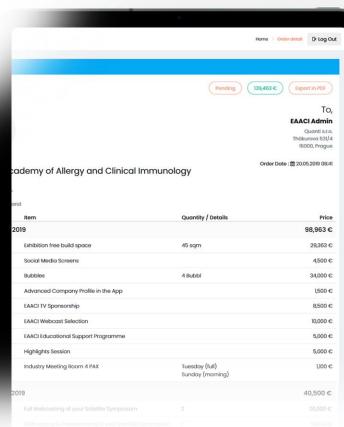
- EAACI will provide access with unique hyperlink for each sponsor (provided approx. 2 week post-congress)
- Ability to customize metrics that are tailored to the sponsor
- Realtime statistics available for the full duration of the congress (up to 6 months after event)

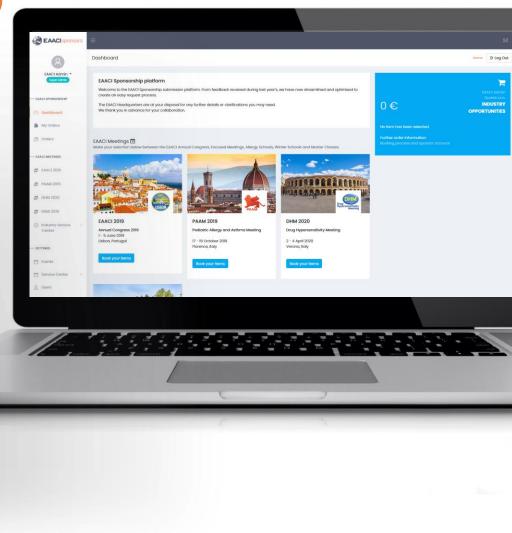




#### **EAACI Sponsorship Online Platform (ESOP)**

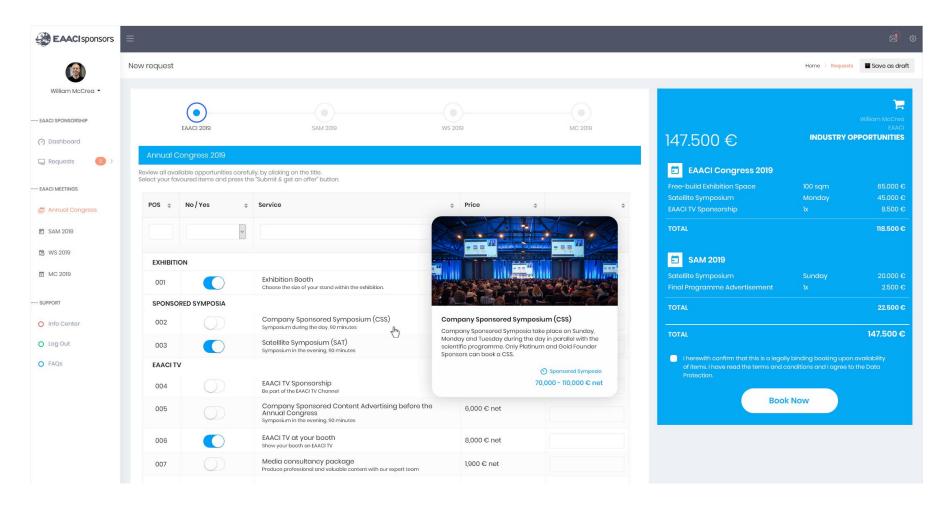








#### **EAACI Portfolio of available sponsorship**



Please make sure you are registered on this platform to recieve all releases and updates on the EAACI sponsorship items as they become available – <a href="https://www.eaaci.org/sponsorship">www.eaaci.org/sponsorship</a>

